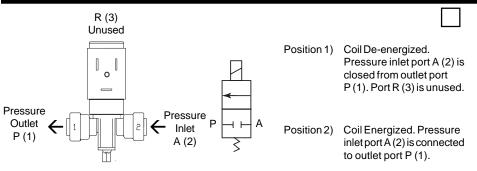
Series 3825

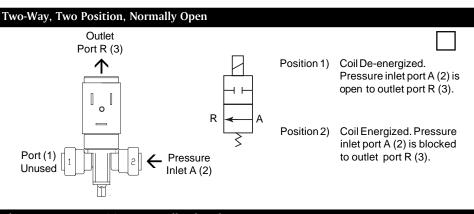
Application and Installation Guide



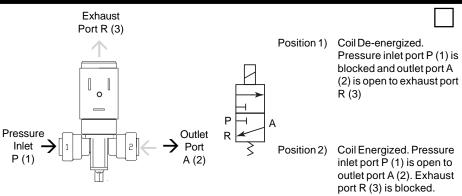
Series 3825 (Body Ported) 1/4" O. D. John Guest Solenoid Valve Tube Cartridge

Two-Way, Two Position, Normally Closed





Three-Way, Two Position, Normally Closed





Warranty Information

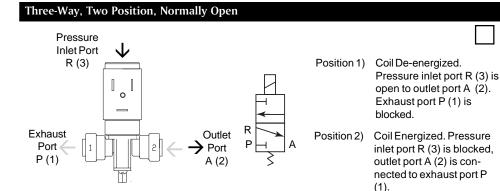
Solenoid valves and all other products manufactured by Spartan are warranted by Spartan to be free from defects in material and workmanship for a period of 1 year from the date of purchase. Spartan's obligation under this warranty is limited to repair or replacement of the defective product or refund of the purchase price paid solely at the discretion of Spartan and provided such defective product is returned to Spartan freight prepaid and upon examination by Spartan such product is found defective. This warranty shall be void in the event that the product has been subject to misuse, misapplication, improper maintenance, modification or tampering. This warranty is expressed in lieu of all other warranties, expressed or implied from Spartan Scientific, Inc., representatives or employees.

 SPARTAN
 SCIENTIFIC
 P.O. Box 9792, (330) 758-8446
 Boardman, Ohio 44513
 Fax: (330) 758-3314

www.comoso.com

Series 3825

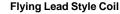
Application and Installation Guide

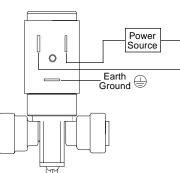


Electrical Hook-Up

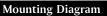
Series 3825

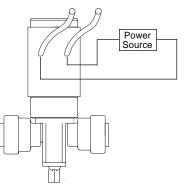
Spade Style Coil



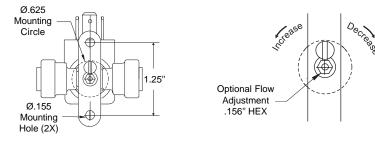


Power leads connected to verticle pins on all versions. Horizontal pin is earth ground on all versions.



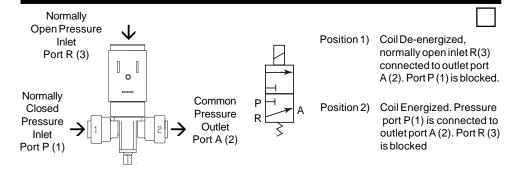


Power leads connected to coil flying leads. No earth ground present.



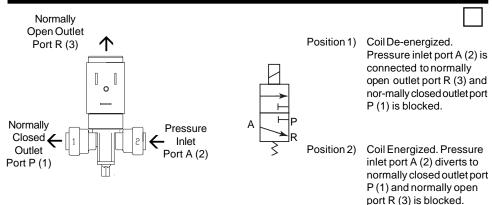
Caution

Do not use media, voltage or pressures other than that recommended by Spartan Scientific Inc. as valve malfunction could result. Misuse or misapplication of Spartan solenoid valves could cause serious bodily injury or property damage.



Three-Way, Two Position, Diverter Function

Three-Way, Two Position, Mixing Function



SPARTAN SCIENTIFIC ^{P.O. Box 9792, Boardman, Ohio 44513} (330) 758-8446 Fax: (330) 758-3314 51.

Application and Installation Guide



