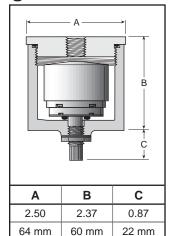
Automatic Drip Leg Drain, Relief Valve

Automatic Drip Leg Drain





Features

- Auto Drain Ported 1/8" to Pipe Away Liquid.
- Drain has Manual Override
- Easily Serviced without Tool
- 20-250 PSIG Range
- Compact Size

Specifications

Housing & Cap	Aluminum
Port Threads	1/4" - 1/2" Top 1/8" Drain

Pressure and Temperature Ratings:

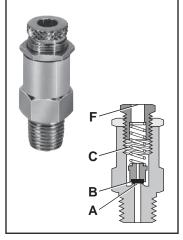
	Metal Bowl	20 to 250 PSIG (0 to 17.2 bar
		32°F to 175°F (0°C to 80°C)
_		

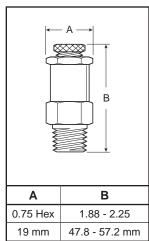
Ordering Information

Consists of Drip Leg Drain Housing WITH Auto Drain.

Model No.	Size
06D1NA	1/4"
06D3NA	1/2"

Relief Valve





Features

- Large Relief Capacity (70.39 SCFM @ 150 PSI when fully opened) in a Compact Size
- Lightweight Aluminum Construction with Resilient Seat

Application

The RV01A1N Pop Off Relief Valve is designed to protect against excessive pressure buildup in a pneumatic circuit or system.


Operation*

With the relief valve mounted in a reservoir or system, the force of system pressure at (A) is offset by the force of spring (C) acting on poppet seat (B). At pressures lower than the setting, the poppet seat (B) is held against the body at (A) effecting a seal. As pressure approaches set point, the poppet begins to vent until set point is reached, at which time the poppet seat (B) lifts off the body at (A) allowing the excess pressure to vent to atmosphere at (F). When the excess pressure has been vented, the spring (C) acts on the poppet seat (B) forcing it to seat on the body at (A), sealing off the flow of air.

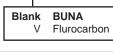
Specification

Body & Adjusting Screw	Aluminum
Locking Nut	Steel
Seat	Nitrile
Spring	Steel
Poppet	Plastic
Operating Temperature	32°F to 200°F (0°C to 93°C)
Port Threads	1/4 Inch Male
Relief Range	10 to 200 PSIG (.7 to 14 bar) with standard spring.

^{*} Ref: 1RV100B Installation & Service Instructions



10 -200 PSI





Tanks & Air Chucks

Mufflers & Silencers

Relief & Exhaust Valves

Pressure Switche

Drain Valves

Safety Blow Guns

